UNITED STATES SECURITIES AND EXCHANGE COMMISSION

WASHINGTON, D.C. 20549

FORM 8-K

CURRENT REPORT
Pursuant to Section 13 or 15(d) of the
Securities Exchange Act of 1934

Date of Report (Date of earliest event reported): October 6, 2022

AngioDynamics, Inc.

(Exact Name of Registrant as Specified in Charter)

Delaware	000-50761		11-3146460
(State or Other Jurisdiction of Incorporation)	(Commission File Number)		(IRS Employer Identification No.)
14 Plaza Drive	Latham, New York	12110	
(Address of Princ	ipal Executive Offices)	(Zip Code)	
	(518) 795-1400		
(Registrant's	telephone number, including a	area code)	
Check the appropriate box below if the Form 8-K filing is intended to	simultaneously satisfy the filin	ng obligation of the regi	strant under any of the following provisions:
$\hfill\Box$ Written communications pursuant to Rule 425 under the Securities	s Act (17 CFR 230.425)		
$\hfill\Box$ Soliciting material pursuant to Rule 14a-12 under the Exchange A	act (17 CFR 240.14a-12)		
$\hfill\Box$ Pre-commencement communications pursuant to Rule 14d-2(b) u	inder the Exchange Act (17 CF	FR 240.14d-2 (b))	
$\hfill\Box$ Pre-commencement communications pursuant to Rule 13e-4(c) u	inder the Exchange Act (17 CF	FR 240.13e-4 (c))	
Securities registered pursuant to Section 12(b) of the Act:			
Title of each class	Trading Symbol(s)		h exchange on which
Common Stock, par value \$0.01 per share	ANGO	<u>registered</u> NASDAQ Glo	obal Select Market
Indicate by check mark whether the registrant is an emerging growth 2 of the Securities Exchange Act of 1934 (§240.12b-2 of this chapter)		05 of the Securities Ac	t of 1933 (§230.405 of this chapter) or Rule 12b
Emerging growth company \square			
If an emerging growth company, indicate by check mark if the registra financial accounting standards provided pursuant to Section 13(a) of		extended transition per	iod for complying with any new or revised

Item 2.02 - Results of Operations and Financial Condition.

On October 6, 2022, AngioDynamics, Inc. ("AngioDynamics") issued a press release announcing financial results for the fiscal first quarter ended August 31, 2022. A copy of the press release is furnished herewith as Exhibit 99.1.

The information set forth in Item 2.02 of this Form 8-K (including Exhibit 99.1) shall not be deemed "filed" for purposes of Section 18 of the Securities Exchange Act of 1934, as amended (the "Exchange Act"), or otherwise subject to the liabilities under that Section. Furthermore, such information shall not be deemed to be incorporated by reference into any filing under the Securities Act of 1933, as amended (the "Securities Act"), or the Exchange Act, except as shall be expressly set forth by specific reference in such a filing.

Item 7.01 - Regulation FD Disclosure.

Presentation slides discussing AngioDynamics and its fiscal first quarter ended August 31, 2022 are furnished herewith as Exhibit 99.2.

The presentation slides furnished pursuant to Item 7.01 of this Form 8-K (including Exhibit 99.2) shall not be deemed "filed" for purposes of Section 18 of the Exchange Act, or otherwise subject to the liabilities under that Section. Furthermore, the presentation slides shall not be deemed to be incorporated by reference into any filing under the Securities Act or the Exchange Act.

Forward-Looking Statements

This document and its attachments contain forward-looking statements within the meaning of the Private Securities Litigation Reform Act of 1995. All statements regarding AngioDynamics' expected future financial position, results of operations, cash flows, business strategy, budgets, projected costs, capital expenditures, products, competitive positions, growth opportunities, plans and objectives of management for future operations, as well as statements that include the words such as "expects, "reaffirms," "intends," "anticipates," "plans," "believes," "seeks," "estimates," "projects", "optimistic," or variations of such words and similar expressions, are forward-looking statements. These forward-looking statements are not guarantees of future performance and are subject to risks and uncertainties. Investors are cautioned that actual events or results may differ materially from AngioDynamics' expectations, expressed or implied. Factors that may affect the actual results achieved by AngioDynamics include, without limitation, the scale and scope of the COVID-19 global pandemic, the ability of AngioDynamics to develop its existing and new products, technological advances and patents attained by competitors, infringement of AngioDynamics' technology or assertions that AngioDynamics' technology infringes the technology of third parties, the ability of AngioDynamics to effectively compete against competitors that have substantially greater resources, future actions by the FDA or other regulatory agencies, domestic and foreign health care reforms and government regulations, results of pending or future clinical trials, overall economic conditions (including inflation, labor shortages and supply chain challenges including the cost and availability of raw materials), the results of on-going litigation, challenges with respect to third-party distributors or joint venture partners or collaborators, the results of sales efforts, the effects of product recalls and product liability claims, changes in key personnel, the ability of AngioDynamics to execute on strategic initiatives, the effects of economic, credit and capital market conditions, general market conditions, market acceptance, foreign currency exchange rate fluctuations, the effects on pricing from group purchasing organizations and competition, the ability of AngioDynamics to obtain regulatory clearances or approval of its products, or to integrate acquired businesses, as well as the risk factors listed from time to time in AngioDynamics' SEC filings, including but not limited to its Annual Report on Form 10-K for the year ended May 31, 2022. AngioDynamics does not assume any obligation to publicly update or revise any forwardlooking statements for any reason.

Item 9.01 – Financial Statements and Exhibits.

(d) Exhibits.

Exhibit No. Description

<u>99.1</u> Press Release, dated October 6, 2022. 99.2

Presentation, dated October 6, 2022.

SIGNATURE

Pursuant to the requirements of the Securities Exchange Act of 1934, the registrant has duly caused this report to be signed on its behalf by the undersigned hereunto duly authorized.

ANGIODYNAMICS, INC. (Registrant)

Date: October 6, 2022

By: /s/ Richard C. Rosenzweig
Name: Richard C. Rosenzweig
Title: Senior Vice President, General
Counsel and Secretary



PRESS RELEASE

Investor Contact:

AngioDynamics, Inc. Stephen Trowbridge, Executive Vice President & CFO (518) 795-1408

AngioDynamics Reports Fiscal 2023 First Quarter Financial Results; Reaffirms Guidance

Fiscal Year 2023 First Quarter Highlights

- Net sales of \$81.5 million increased 5.9% compared to the prior-year quarter
 - o Med Tech net sales of \$22.8 million increased 29.6%
 - o Med Device net sales of \$58.7 million decreased 1.1%
 - Gross margin of 51.9% declined 20 basis points year over year
- GAAP loss per share of \$0.33 and adjusted loss per share of \$0.06
- The Company commenced the Full Market Release of the AlphaVac F18 Mechanical Thrombectomy device

Latham, New York, October 6, 2022 – AngioDynamics, Inc. (NASDAQ: ANGO), a leading and transformative medical technology company focused on restoring healthy blood flow in the body's vascular system, expanding cancer treatment options and improving quality of life for patients, today announced financial results for the first quarter of fiscal year 2023, which ended August 31, 2022.

"We are pleased with our performance during the quarter as we continued to deliver on our long-term strategic objectives," commented Jim Clemmer, President and Chief Executive Officer of AngioDynamics, Inc. "The challenging and uncertain macro environment continued during our first fiscal quarter of 2023, with persistent inflation, as well as hospital staffing and procedural pressures. Our commitment to executing our strategic plan based on our key growth drivers: Auryon, AngioVac, AlphaVac and NanoKnife, enabled us to build on the momentum we generated in fiscal 2022 to deliver solid results even in the face of this challenging environment."

First Quarter 2023 Financial Results

Net sales for the first quarter of fiscal 2023 were \$81.5 million, an increase of 5.9% compared to the prior-year quarter. Foreign currency translation did not have a significant impact on the Company's net sales in the quarter.

Med Tech net sales were \$22.8 million, a 29.6% increase from the prior-year period. Med Tech includes the Auryon peripheral atherectomy platform, the thrombus management platform and the NanoKnife irreversible electroporation platform. Growth was driven by Auryon sales during the quarter of \$8.8 million, which increased 50.0%, thrombectomy sales of \$10.0 million, which increased 31.8% and NanoKnife disposable sales, which increased 12.3% compared to the first quarter of fiscal 2022.

Med Device net sales were \$58.7 million, a decline of 1.1% compared to the prior-year period.

U.S. net sales in the first quarter of fiscal 2023 were \$69.0 million, an increase of 7.1% from \$64.5 million a year ago. International net sales were \$12.5 million roughly flat compared to a year ago.

Gross margin for the first quarter of fiscal 2023 was 51.9%, a decrease of 20 basis points compared to the first quarter of fiscal 2022. Gross margin for the Med Tech business was 63.2%, a decline of 220 basis points from the first quarter of fiscal 2022. Gross margin for the Med Device business was 47.5%, a decline of 70 basis points compared to the first quarter of fiscal 2022. Gross margin was negatively impacted by macro forces including labor shortages and increased costs for labor, raw materials and freight.

The Company recorded a net loss of \$13.0 million, or a loss per share of \$0.33, in the first quarter of fiscal 2023. This compares to a net loss of \$7.0 million, or a loss per share of \$0.18, a year ago.

Excluding the items shown in the non-GAAP reconciliation table below, adjusted net loss for the first quarter of fiscal 2023 was \$2.5 million, and adjusted loss per share was \$0.06, compared to adjusted net loss of \$0.9 million and adjusted loss per share of \$0.02 in the prior-year period.

Adjusted EBITDA in the first quarter of fiscal 2023, excluding the items shown in the reconciliation table below, was \$3.0 million, compared to adjusted EBITDA of \$3.6 million in the first quarter of fiscal 2022.

In the first quarter of fiscal 2023, the Company used \$24.7 million in operating cash, had capital expenditures of \$0.8 million and additions to Auryon placement and evaluation units of \$2.2 million.

On August 31, 2022, the Company had \$24.6 million in cash and cash equivalents, compared to \$28.8 million in cash and cash equivalents on May 31, 2022.

During the first quarter, the Company refinanced its credit facility. The new credit facility provides for a \$75 million secured revolving credit facility with a maturity date of August 30, 2027 and a \$30 million delayed-draw term loan. The proceeds of the delayed-draw term loan may be used for general corporate purposes, including primarily to finance the manufacturing costs of the Auryon laser capital equipment of AngioDynamics and its subsidiaries. The Company had \$25.0 million outstanding on the delayed-draw term loan and \$25.0 million outstanding under its revolving credit facility at August 31, 2022.

Fiscal Year 2023 Financial Guidance

Management is reaffirming its previously issued fiscal year 2023 guidance. Management expects net sales to be in the range of \$342 to \$348 million, gross margin to be approximately 52.5% to 54.5% and adjusted earnings per share in the range of \$0.01 to \$0.06 as it continues to invest in new product launches to drive future growth.

Conference Call

The Company's management will host a conference call today at 8:00 a.m. ET to discuss its first quarter results.

To participate in the conference call, dial 1-877-407-0784 (domestic) or +1-201-689-8560 (international) and refer to the passcode 13732702.

This conference call will also be webcast and can be accessed from the "Investors" section of the AngioDynamics website at www.angiodynamics.com. The webcast replay of the call will be available at the same site approximately one hour after the end of the call.

A recording of the call will also be available from 11:00 a.m. ET on Thursday, October 6, 2022, until 11:59 p.m. ET on Thursday, October 13, 2022. To listen to this recording, dial 1-844-512-2921 (domestic) or +1-412-317-6671 (international) and enter the passcode 13732702.

Use of Non-GAAP Measures

Management uses non-GAAP measures to establish operational goals and believes that non-GAAP measures may assist investors in analyzing the underlying trends in AngioDynamics' business over time. Investors should consider these non-GAAP measures in addition to, not as a substitute for or as superior to, financial reporting measures prepared in accordance with GAAP. In this news release, AngioDynamics has reported adjusted EBITDA, adjusted net income and adjusted earnings per share.

Management uses these measures in its internal analysis and review of operational performance. Management believes that these measures provide investors with useful information in comparing AngioDynamics' performance over different periods. By using these non-GAAP measures, management believes that investors get a better picture of the performance of AngioDynamics' underlying business. Management encourages investors to review AngioDynamics' financial results prepared in accordance with GAAP to understand AngioDynamics' performance taking into account all relevant factors, including those that may only occur from time to time but have a material impact on AngioDynamics' financial results. Please see the tables that follow for a reconciliation of non-GAAP measures to measures prepared in accordance with GAAP.

About AngioDynamics, Inc.

AngioDynamics is a leading and transformative medical technology company focused on restoring healthy blood flow in the body's vascular system, expanding cancer treatment options and improving quality of life for patients.

The Company's innovative technologies and devices are chosen by talented physicians in fast-growing healthcare markets to treat unmet patient needs. For more information, visit www.angiodynamics.com.

Safe Harbor

This release contains forward-looking statements within the meaning of the Private Securities Litigation Reform Act of 1995. All statements regarding AngioDynamics' expected future financial position, results of operations, cash flows, business strategy, budgets, projected costs, capital expenditures, products, competitive positions, growth opportunities, plans and objectives of management for future operations, as well as statements that include the words such as "expects," "reaffirms," "intends," "anticipates," "plans," "believes," "seeks," "estimates," "projects", "optimistic," or variations of such words and similar expressions, are forward-looking statements. These forward-looking statements are not guarantees of future performance and are subject to risks and uncertainties. Investors are cautioned that actual events or results may differ materially from AngioDynamics' expectations, expressed or implied. Factors that may affect the actual results achieved by AngioDynamics include, without limitation, the scale and scope of the COVID-19 global pandemic, the ability of AngioDynamics to develop its existing and new products, technological advances and patents attained by competitors, infringement of AngioDynamics' technology or assertions that AngioDynamics' technology infringes the technology of third parties, the ability of AngioDynamics to effectively compete against competitors that have substantially greater resources, future actions by the FDA or other regulatory agencies, domestic and foreign health care reforms and government regulations, results of pending or future clinical trials, overall economic conditions (including inflation, labor shortages and supply chain challenges including the cost and availability of raw materials), the results of on-going litigation, challenges with respect to third-party distributors or joint

partners or collaborators, the results of sales efforts, the effects of product recalls and product liability claims, changes in key personnel, the ability of AngioDynamics to execute on strategic initiatives, the effects of economic, credit and capital market conditions, general market conditions, market acceptance, foreign currency exchange rate fluctuations, the effects on pricing from group purchasing organizations and competition, the ability of AngioDynamics to obtain regulatory clearances or approval of its products, or to integrate acquired businesses, as well as the risk factors listed from time to time in AngioDynamics' SEC filings, including but not limited to its Annual Report on Form 10-K for the year ended May 31, 2022. AngioDynamics does not assume any obligation to publicly update or revise any forward-looking statements for any reason.

In the United States, the NanoKnife System has received a 510(k) clearance by the Food and Drug Administration for use in the surgical ablation of soft tissue and is similarly approved for commercialization in Canada, the European Union and Australia. The NanoKnife System has not been cleared for the treatment or therapy of a specific disease or condition.

ANGIODYNAMICS, INC. AND SUBSIDIARIES CONSOLIDATED INCOME STATEMENTS (in thousands, except per share data)

	Thr	Three Months Ended		
	Aug 31, 202	2	Aug 31, 2021	
		(unaudited)		
Net sales Cost of sales (exclusive of intangible amortization) Gross profit	3	,537 \$,232 2,305	76,971 36,832 40,139	
% of net sales		51.9%	52.1%	
Operating expenses Research and development Sales and marketing General and administrative	2	3,333 5,543 0,101	7,394 24,446 8,943	
Amortization of intangibles		1,101 1,837	6,943 4,821	
Change in fair value of contingent consideration		211	195	
Acquisition, restructuring and other items, net		,581	2,440	
Total operating expenses		5,606	48,239	
Operating loss	(1;	3,301)	(8,100)	
Interest expense, net		(381)	(156)	
Other expense, net		(175)	(352)	
Total other expense, net		(556)	(508)	
Loss before income tax benefit Income tax benefit	(1)	3,857) (853)	(8,608) (1,636)	
Net loss	¢ (1)	((653) 3,004) \$	(6,972)	
Net loss	<u>\$ (1:</u>	,004) \$	(0,972)	
Loss per share				
Basic		(0.33) \$	(0.18)	
Diluted	\$	(0.33) \$	(0.18)	
Weighted average shares outstanding				
Basic		,302	38,734	
Diluted	3!	9,302	38,734	

ANGIODYNAMICS, INC. AND SUBSIDIARIES GAAP TO NON-GAAP RECONCILIATION (in thousands, except per share data)

Reconciliation of Net Loss to non-GAAP Adjusted Net Loss:

		Three Months Ended				
	Aug	Aug 31, 2022 Aug 31, 2021				
				inaudited)		
Net loss	\$	(13,004)	\$ (6,972))		
Amortization of intangibles Change in fair value of contingent consideration		4,837 211	4,821 195			
Acquisition, restructuring and other items, net (1) Tax effect of non-GAAP items (2)		5,581 (111)	2,440 (1,371)			
Adjusted net loss	\$	(2,486)	\$ (887)			

Reconciliation of Diluted Loss Per Share to non-GAAP Adjusted Diluted Loss Per Share:

	Three Mo	nths Ended		
	Aug 31, 2022			
	(una	udited)		
Diluted loss per share	\$ (0.33)	\$ (0.18)		
Amortization of intangibles Change in fair value of contingent consideration Acquisition, restructuring and other items, net (1) Tax effect of non-GAAP items (2) Adjusted diluted loss per share	0.12 0.01 0.14 — \$ (0.06)	0.12 0.01 0.06 (0.03) \$ (0.02)		
Adjusted diluted sharecount (3)	39,302	38,734		

⁽¹⁾ Includes costs related to merger and acquisition activities, restructuring, and unusual items, including asset impairments and write-offs, certain litigation, and other items.
(2) Adjustment to reflect the income tax provision on a non-GAAP basis has been calculated assuming no valuation allowance on the Company's U.S. deferred tax assets and an effective tax rate of 23% for the periods ended August 31, 2022 and 2021.
(3) Diluted shares may differ for non-GAAP measures as compared to GAAP due to a GAAP loss.

ANGIODYNAMICS, INC. AND SUBSIDIARIES GAAP TO NON-GAAP RECONCILIATION (Continued) (in thousands, except per share data)

Reconciliation of Net Loss to Adjusted EBITDA:

	Т	Three Months Ended ug 31, 2022 Aug 31, 2021 (unaudited)	
	Aug 31, 2	022	Aug 31, 2021
		(unauc	dited)
Net loss	\$	(13,004)	\$ (6,972)
Income tax benefit Interest expense, net Depreciation and amortization Change in fair value of contingent consideration Stock based compensation Acquisition, restructuring and other items, net (1) Adjusted EBITDA	<u>\$</u>	(853) 381 7,621 211 3,024 5,581 2,961	(1,636) 156 6,958 195 2,429 2,440 \$ 3,570
Per diluted share: Adjusted EBITDA	\$	0.08	\$ 0.09

⁽¹⁾ Includes costs related to merger and acquisition activities, restructuring, and unusual items, including asset impairments and write-offs, certain litigation, and other items.

ANGIODYNAMICS, INC. AND SUBSIDIARIES NET SALES BY PRODUCT CATEGORY AND BY GEOGRAPHY (in thousands)

Aug 31, 2022 Aug 31, 2021 % Growth Currency Impact Currency Growth \$ 22,817 \$ 17,607 29.6% 58,720 59,364 (1.1)% \$ 81,537 \$ 76,971 5.9% 0.6% 6.5% \$ 69,023 \$ 64,464 7.1% 12,514 12,507 0.1% 3.7% 3.8% 81,537 \$ 76,971 5.9% 0.6% 6.5%				Th	ree Months E	inded	
\$ 22,817 \$ 17,607 29.6% 58,720 59,364 (1.1)% \$ 81,537 \$ 76,971 5.9% 0.6% 6.5% \$ 69,023 \$ 64,464 7.1% 12,514 12,507 0.1% 3.7% 3.8%	Aug 31,	2022	Aug	31, 2021	% Growth	Currency Impact	Currency
58,720 59,364 (1.1)% \$ 81,537 \$ 76,971 5.9% 0.6% 6.5% \$ 69,023 \$ 64,464 7.1% 12,514 12,507 0.1% 3.7% 3.8%		(unaud	dited)				
<u>12,514</u> <u>12,507</u> 0.1% 3.7% 3.8%		58,720	\$	59,364	(1.1)%	0.6%	6.5%
<u>12,514</u> <u>12,507</u> 0.1% 3.7% 3.8%	-						
	\$ 6	69,023	\$	64,464	7.1%		
	1	12,514		12,507			
				<u></u>			

GROSS PROFIT BY PRODUCT CATEGORY (in thousands)

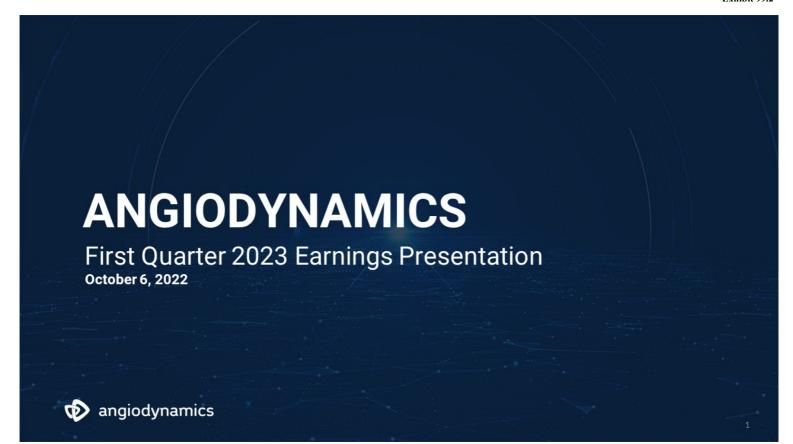
	(in thousands)				
	,		Three	Months Ended	
	_	Aug 31, 2022	A	ug 31, 2021	% Change
	_	(un	audited)		
Med Tech Gross profit % of sales	\$	14,429 63.2		11,517 65.4%	25.3%
Med Device Gross profit % of sales	\$	27,876 47.5		28,622 48.2%	(2.6)%
Total Gross profit % of sales	\$	42,305 51.9		40,139 52.1%	5.4%

ANGIODYNAMICS, INC. AND SUBSIDIARIES CONSOLIDATED BALANCE SHEETS (in thousands)

	Aug 31, 2022		May 31, 2022	
Assets	(un	audited)		(audited)
Current assets:				
Cash and cash equivalents	\$	24,564	\$	28,825
Accounts receivable, net		53,586		52,304
Inventories		57,609		51,392
Prepaid expenses and other		15,612		10,824
Total current assets		151,371		143,345
Property, plant and equipment, net		46,189		45,005
Other assets		11,078		10,963
Intangible assets, net		147,976		152,380
Goodwill		201,038		201,058
Total assets	\$	557,652	\$	552,751
Liabilities and stockholders' equity				
Current liabilities:				
Accounts payable	\$	29,258	\$	28,047
Accrued liabilities		25,558		34,842
Current portion of contingent consideration		8,892		8,783
Other current liabilities		2,682		2,652
Total current liabilities		66,390		74,324
Long-term debt		49,798		25,000
Deferred income taxes		15,115 8,266		16,037 8,165
Contingent consideration Other long-term liabilities		4,042		4,736
Total liabilities		143,611		
Iotal liabilities Stockholders' equity		414,041		128,262 424,489
	<u>c</u>		6	
Total Liabilities and Stockholders' Equity	Ф	557,652	Ф	552,751

ANGIODYNAMICS, INC. AND SUBSIDIARIES CONSOLIDATED STATEMENTS OF CASH FLOWS (in thousands)

		Three Mon	ths Ended	<u>i</u>
	Aug	g 31, 2022		31, 2021
		(unau	dited)	
Cash flows from operating activities:	_		_	
Net loss	\$	(13,004)	\$	(6,972)
Adjustments to reconcile net loss to net cash used in operating activities:				
Depreciation and amortization		7,660		6,997
Non-cash lease expense		621		602
Stock based compensation		3,024		2,429
Change in fair value of contingent consideration Deferred income taxes		211		195
		(907)		(1,690)
Change in accounts receivable allowances Fixed and intangible asset impairments and disposals		45 87		(44) 30
Other		(96)		(46)
Changes in operating assets and liabilities:		(90)		(40)
Accounts receivable		(1,425)		(36)
Inventories		(6,238)		(670)
Prepaid expenses and other		(5,733)		(3,354)
Accounts payable, accrued and other liabilities		(8,990)		(6,345)
Net cash used in operating activities	-	(24,745)		(8,904)
Cash flows from investing activities:		(24,743)		(0,304)
Additions to property, plant and equipment		(809)		(1,021)
Additions to placement and evaluation units		(2,227)		(4,471)
Acquisition of intangibles		(540)		(4,471)
Cash paid in acquisition		(0-10)		(3,600)
Net cash used in investing activities	-	(3,576)		(9,092)
Cash flows from financing activities:		(0,070)		(3,032)
Proceeds from borrowings on long-term debt		70.000		5.000
Repayment of long-term debt		(45,000)		3,000
Deferred financing costs on long-term debt		(706)		_
Proceeds from exercise of stock options and employee stock purchase plan		82		446
Net cash provided by financing activities		24,376		5,446
Effect of exchange rate changes on cash and cash equivalents	-	(316)		(139)
Decrease in cash and cash equivalents Cash and cash equivalents at beginning of period		(4,261)		(12,689)
, , , , , , , , , , , , , , , , , , , ,		28,825		48,161
Cash and cash equivalents at end of period	\$	24,564	\$	35,472



Forward-Looking Statement

Notice Regarding Forward-Looking Statements

This presentation contains forward-looking statements within the meaning of the Private Securities Litigation Reform Act of 1995. All statements regarding AngioDynamics' expected future financial position, results of operations, cash flows, bus inessstrategy, budgets, projected costs, capital expenditures, products, competitive positions, growth opportunities, plans and objectives of management for future operations, as well as statements that include the words such as expected." "expects," "residens," "expects," "retains," "intends," "anticipates," "plans," "projects," "believes," "estimates," or variations of such words and similar expressions, are forward-looking statements. These forward-looking statements. These forward-looking statements. These forward-looking statements. These forward-looking statements are not guarantees of future performance and are subject to risks and uncertainties investors are cautioned that actual events or results may differ materially from AngioDynamics' expectations, expressed or implied. Factors that may affect the actual results achieved by AngioDynamics include, without limitation, the scale and scope of the COVID-19 global pandemic, the ability of AngioDynamics to develop its existing and new products, technological advances and patents attained by competitors, infringement of AngioDynamics' expectations, expressed or implied. Factors that may also advances and patents attained by competitors, infringement of AngioDynamics to effectively compete against competitors that have substantially greater resources, future actions by the FDA or other regulatory agencies, domestic and foreign health care reforms and government regulations, results of pending or future clinical trials, overall economic conditions (including inflation, labor shortages and supply chain challenges including the cost and availability of raw materials), the results of on-going litigation, challenges with respect to third-party distributors or joint venture partners or collaborations, the results of sales e

In the United States, the NanoKnife System has received a 510(k) clearance by the Food and Drug Administration for use in the surgical ablation of soft tissue, and is similarly approved for commercialization in Canada, the European Union and Australia. The NanoKnife System has not been cleared for the treatment or therapy of a specific disease or condition.

Notice Regarding Non-GAAP Financial Measures

Management uses non-GAAP measures to establish operational goals and believes that non-GAAP measures may assist investors in analyzing the underlying trends in AngioDynamics' business over time. Investors should consider these non-GAAP measures in addition to, not as a substitute for or as superior to, financial reporting measures prepared in accordance with GAAP. In this presentation, AngioDynamics' has reported adjusted EBiTDA (income before interest, taxes, depreciation and amortization and stock-based compensation); adjusted net income and adjusted earnings per share. Management uses these measures in its internal analysis and review of operational performance. Management believes that these measures provide investors with useful information in comparing AngioDynamics' performance over different periods. By using these non-GAAP measures, management believes that investors get a better picture of the performance of AngioDynamics' underlying business. Management encourages investors to review AngioDynamics' financial results prepared in accordance with GAAP to understand AngioDynamics' performance taking into account all relevant factors, including those that may only occur from time but have a material impact on AngioDynamics' financial results. Please see the tables that follow for a reconciliation of non-GAAP measures to measures prepared in accordance with GAAP.



Corporate Developments – Q1 FY23 Highlights

· Continued focused investment in our 3 key Med Tech platforms: Auryon, Thrombus Management & NanoKnife

- · Q1 revenue growth of 5.9%
 - Med Tech up 29.6%; Med Device down 1.1%
 - \$8.8 million in Auryon sales
 - > 36.1% YOY growth in Mechanical Thrombectomy (AngioVac and AlphaVac); 31.8% growth when including Unifuse
 - \$1.8 million in AlphaVac sales
 12.3% YOY growth in NanoKnife disposables
 - Initiated the full market release of the AlphaVac F18 thrombectomy system
 - · IDE clinical studies and pathway expansion:
 - > Four sites currently recruiting for the AlphaVac F18 APEX study to treat pulmonary embolism
 - > Continued momentum in the PRESERVE study for the use of NanoKnife in prostate
 - Pathway expansion for Auryon in arterial thrombectomy and, subsequent to quarter end, hydrophilic coating
 - · Macroeconomic headwinds persist
 - Figure Gross margin impacted by supply chain disruptions, labor shortages, freight and inflation
 - > Backlog reduced by \$1.3 million to \$7.1 million at quarter end
 - · Entered into a new credit facility
 - > \$75.0 million revolving facility
 - > \$30.0 million delayed-draw term loan to finance capital



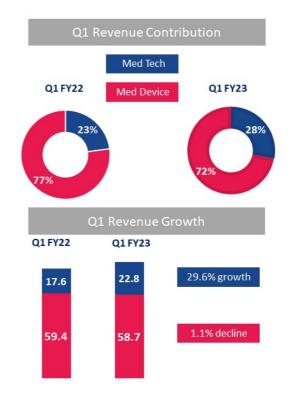
Q1 FY23 Highlights

Financial Performance

\$ in thousands (except per share data)

	Q1 FY23	Q1 FY22	Change
Revenue	\$81,537	\$76,971	5.9%
Gross Margin Med Tech Med Device	51.9% 63.2% 47.5%	52.1% 65.4% 48.2%	(20 bps) (220 bps) (70 bps)
Net Loss	(\$13,004)	(\$6,972)	(\$6,032)
GAAPEPS	(\$0.33)	(\$0.18)	(\$0.15)
Adjusted EPS	(\$0.06)	(\$0.02)	(\$0.04)
Adjusted EBITDA	\$2,961	\$3,570	(\$609)





Sales Comparison to Prior-Year Periods

MedTech	Q1 FY23
Auryon	50.0%
Thrombus Management* Angio Vac Alpha Vac**	31.8% 8.5% N/A
NanoKnife® Disposables	12.3%
NanoKnife® Capital	(37.2%)

Med Device	Q1 FY23
Solero® Microwave	6.1%
BioSentry	(13.4%)
Core Peripheral	5.3%
Venous	(7.8%)
Alatus and IsoLoc Balloons	(11.7%)
RadioFrequency Ablation	(27.0%)
Midlines	(12.7%)
C3	(20.2%)
PICCs	(7.3%)
Ports	(8.0%)
Dialysis	25.2%

^{*} Thrombus Management includes AngioVac, AlphaVac and Thrombolytics ** AlphaVac was launched in Q2 FY22

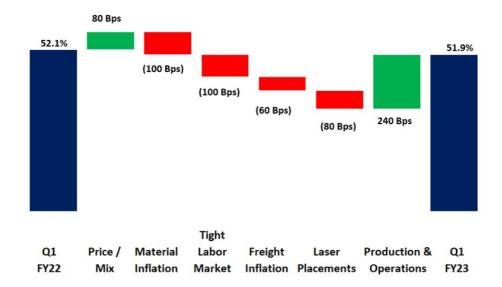
Q1 FY23 Results (unaudited)

\$ in thousands (except per share data)	Q1 FY23	Q1 FY22	Change
Revenue	\$81,537	\$76,971	5.9%
Med Tech Med Device	\$22,817 \$58,720	\$17,607 \$59,364	29.6% (1.1%)
United States International	\$69,023 \$12,514	\$64,464 \$12,507	7.1% 0.1%
Net Loss Non-GAAP Adjusted Net Income (Loss)	(\$13,004) (\$2,486)	(\$6,972) (\$887)	(\$6,032) (\$1,599)
GAAP EPS Non-GAAP Adjusted EPS	(\$0.33) (\$0.06)	(\$0.18) (\$0.02)	(\$0.15) (\$0.04)
Gross Margin Med Tech Med Device	51.9% 63.2% 47.5%	52.1% 65.4% 48.2%	(20 bps) (220 bps) (70 bps)
Adjusted EBITDA	\$2,961	\$3,570	(\$609)

\$ in thousands	Q1 FY23	Q4 FY22	Change
Cash	\$24,564	\$28,825	(\$4,261)
Debt Revolving Facility Delayed-Draw Term Loan	\$50,000 \$25,000 \$25,000	\$25,000 \$25,000 \$0	\$25,000 \$0 \$25,000
Net (Debt) Cash	(\$25,436)	\$3,825	(\$29,261)

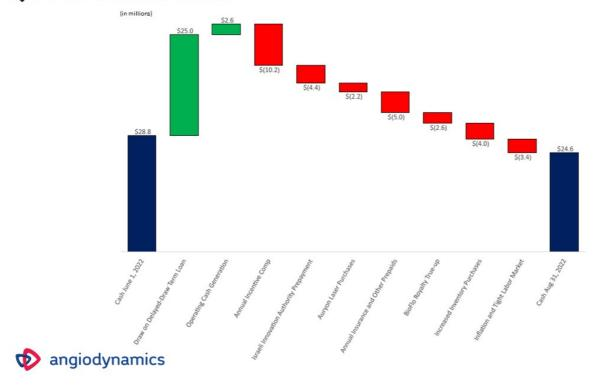


Q1 FY23 Gross Margin Walk





Q1 FY23 Cash Walk



FY23 Guidance

FY23 Guidance Reaffirmed			
Revenue	\$342 - \$348 million		
Gross Margin Med Tech Med Device	52.5% - 54.5% 65% - 68% 45% - 48%		
Adjusted EPS	\$0.01 - \$0.06		



GAAP to Non-GAAP Reconciliation angle angiodynamics

Reconciliation of GAAP to Non-GAAP Net Loss and EPS

	Three Months Ended				
(in thousands, except per share data)	Au	Aug 31, 2022		Aug 31, 2021	
		(unau	dited)		
Net loss	\$	(13,004)	\$	(6,972)	
Amortization of intangibles		4,837		4,821	
Change in fair value of contingent consideration		211		195	
Acquisition, restructuring and other items, net (1)		5,581		2,440	
Tax effect of non-GAAP items (2)		(111)		(1,371)	
Adjusted net loss	\$	(2,486)	\$	(887)	
		(unaudit (13,004) \$ 4,837 211 5,581	dited)		
Diluted loss per share	\$	(0.33)	\$	(0.18)	
Amortization of intangibles		0.12			
				0.12	
Change in fair value of contingent consideration		0.01		0.12	
				0.01	
Acquisition, restructuring and other items, net (1)			r <u>-</u>	0.01	
Change in fair value of contingent consideration Acquisition, restructuring and other items, net (1) Tax effect of non-GAAP items (2) Adjusted diluted loss per share	\$	0.14	\$	0.12 0.01 0.06 (0.03) (0.02)	

- Includes costs related to merger and acquisition activities, restructurings, and unusual items, including asset impairments and writeoffs, certain litigation, and other items.
 Adjustment to reflect the income tax provision on a non-GAAP basis has been calculated assuming no valuation allowance on the
 Company SU. S. deferred tax assets and an effective tax rate of 23% for the periods ended August 31, 2022 and August 31, 2021.
 Diluted shares may differ for non-GAAP measures as compared to GAAP due to a GAAP loss.
- (2)

Reconciliation of Net Loss to Adjusted

(in thousands)	Three Months Ended			
	Au	g 31, 2022	Aug	g 31, 2021
	(unaudited)			
Net loss	\$	(13,004)	\$	(6,972)
Income tax benefit		(853)		(1,636)
Interest expense, net		381		156
Depreciation and amortization		7,621		6,958
Change in fair value of contingent consideration		211		195
Stock based compensation		3,024		2,429
Acquisition, restructuring and other items, net (1)		5,581		2,440
Adjusted EBITDA	\$	2,961	\$	3,570

Includes costs related to merger and acquisition activities, restructurings, and unusual items, including asset impairments and write-offs, certain litigation, and other items.

